

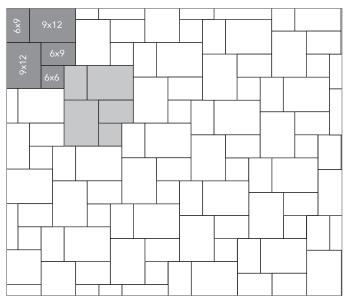


PAVER PATTERNS

Grey shaded area in patterns indicate repeating pattern.

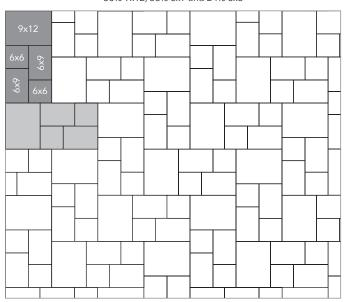
3 Piece Pattern #1

60% 9x12, 30% 6x9 and 10% 6x6



3 Piece Pattern #3

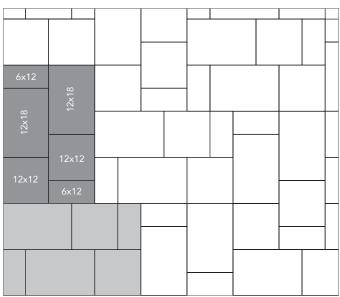
38% 9x12. 38% 6x9 and 24% 6x6



NAME UNITS/PALLET SQ. FT./PALLET 6x6 448 108 280 100 6x9 6x12 224 108 9x12 160 115 12x12 128 122 92 12x18 64

3 Piece Pattern #2

50% 12x18, 33% 12x12 and 17% 6x12



3 Piece Pattern #4

40% 12x12, 40% 6x12 and 20% 6x6

1070 12X12, 1070 0X12 dila 2070 0X0														
6x6	12:	12x12												
6x12														
ŷ	6x6	6x	.12											
														٦
														\exists
														П
														Н
													Ц	

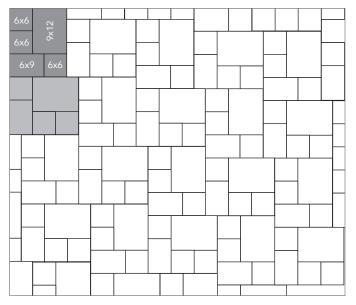


PAVER PATTERNS

Grey shaded area in patterns indicate repeating pattern.

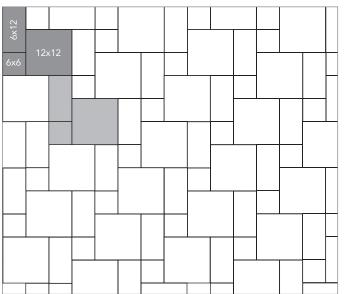
3 Piece Pattern #5

40% 9x12, 20% 6x9 and 40% 6x6



3 Piece Pattern #7

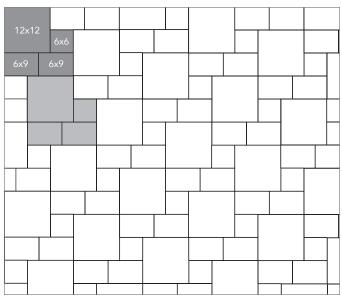
57% 12x12, 29% 6x12 and 14% 6x6



NAME UNITS/PALLET SQ. FT./PALLET 6x6 448 108 280 100 6x9 6x12 224 108 9x12 160 115 12x12 128 122 92

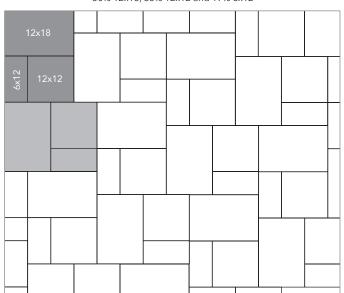
3 Piece Pattern #6

50% 12x12, 38% 6x9 and 12% 6x6



3 Piece Pattern #8

50% 12x18, 33% 12x12 and 17% 6x12



64

12x18

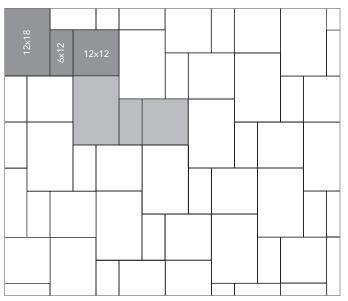


PAVER PATTERNS

Grey shaded area in patterns indicate repeating pattern.

3 Piece Pattern #9

50% 12x18, 33% 12x12 and 17% 6x12



3 Piece Pattern #11

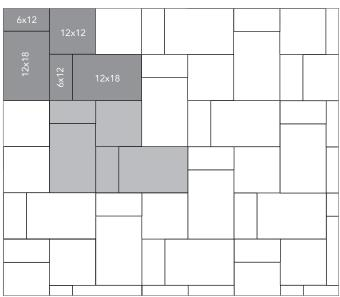
50% 12x18, 33% 12x12 and 17% 6x12



NAME UNITS/PALLET SQ. FT./PALLET 6x6 448 108 280 100 6x9 6x12 224 108 9x12 160 115 12x12 128 122 92 12x18 64

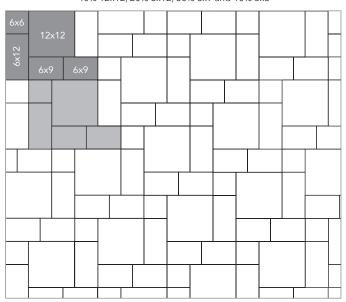
3 Piece Pattern #10

60% 12x18, 20% 12x12 and 20% 6x12



4 Piece Pattern #1

40% 12x12, 20% 6x12, 30% 6x9 and 10% 6x6



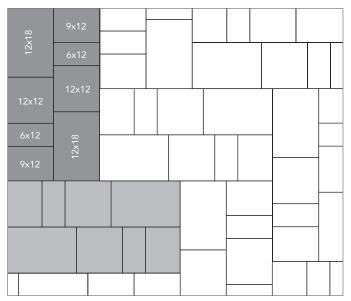


PAVER PATTERNS

Grey shaded area in patterns indicate repeating pattern.

4 Piece Pattern #2

40% 12x18, 27% 12x12, 20% 9x12 and 13% 6x12



6 Piece Pattern #1

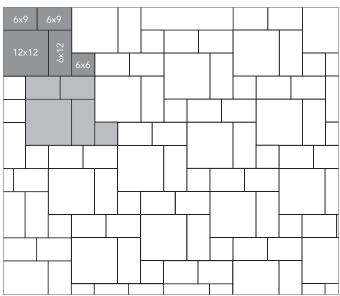
40% 12x18, 13% 12x12, 20% 9x12, 13% 6x12, 10% 6x9 and 4% 6x6



NAME UNITS/PALLET SQ. FT./PALLET 6x6 448 108 280 100 6x9 6x12 224 108 9x12 160 115 12x12 128 122 92 12x18 64

4 Piece Pattern #3

40% 12x12, 20% 6x12, 30% 6x9 and 10% 6x6



6 Piece Pattern #2

32% 12x18, 21% 12x12, 16% 9x12, 10% 6x12, 16% 6x9 and 5% 6x6



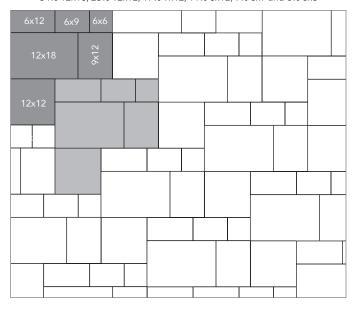


PAVER PATTERNS

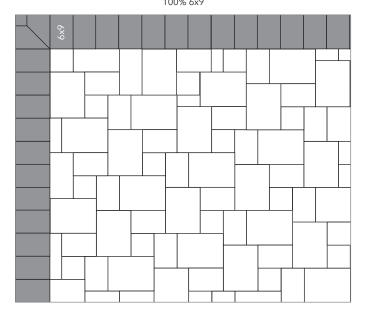
Grey shaded area in patterns indicate repeating pattern.

6 Piece Pattern #3

34% 12x18, 23% 12x12, 17% 9x12, 11% 6x12, 9% 6x9 and 6% 6x6




Soldier Course Border



NAME UNITS/PALLET SQ. FT./PALLET 6x6 448 108 280 100 6x9 6x12 224 108 9x12 160 115 12x12 128 122 92 12x18 64


90 Degree Herringbone

100% 6x9, 100% 6x12, 100% 9x12 or 100% 12x18



Sailor Course Border

100% 6x9



LOCALLY MADE

Our state-of-the-art facility enables us to control every step of the manufacturing process, ensuring that the highest standards of quality pavers, walls, outdoor living kits and packaged concrete products are delivered to you.



FOLLOW US













basaliteredmond.com

1945 S. 1st Street Redmond, OR 97756 541-548-5910